DOC. NO: CAN-(M)G-BMW-1series-04>

Make: BMW Model: 1series Year: 2004- Type:

NB! This installation diagram must only be used as a guideline for the installation. Equipment delivered with the car varies considerably from model to model and from market to market. Before starting the

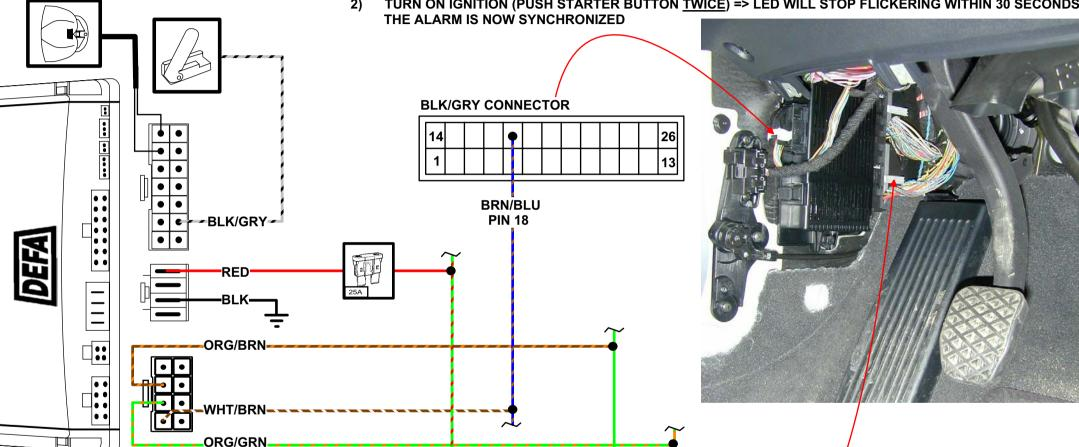
installation, be sure to check carefully the original diagram from the car manufacturer. DEFA A.S is not liable to compensate for possible

damages that may occur due to faulty or insufficient installation manuals

NOTE!!! **HOW TO SYNCHRONIZE CAN INTERFACE:**

INSERT 25A FUSE => LED WILL START FLICKERING

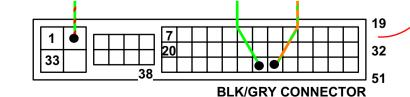
TURN ON IGNITION (PUSH STARTER BUTTON TWICE) => LED WILL STOP FLICKERING WITHIN 30 SECONDS



REQUIRED:

- Minimum central unit rev. required: H

- Minimum software rev. required : 06-4



RED/GRN PIN₂

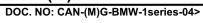
GRN ORG/GRN

PIN 45 PIN 46

Date: 2005. 04. 18

Rev: C

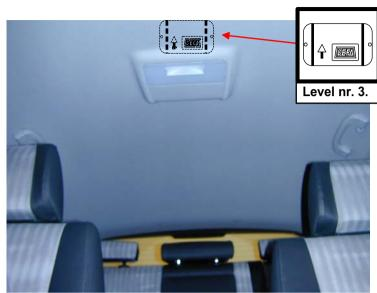
Page: 1 of 2







Make: BMW



Model: 1series

Year: 2004- Type:





Date : 2005. 04. 18

Rev : C Page: 2 of 2